

Xintong Wang

# Survey Evaluation Results

Dear Xintong Wang,

In the attachment you will find the evaluation results of the survey Quantitative Analysis.

Questionnaire CrseEval10:

The overall indicator is listed first. It consists of the following scales:

- Course Goals and Outcomes:
- Assessment

- Independent ThinkingLearning EnvironmentOnline Course Specific Questions:
- Overall Evaluation

The overall indicator is followed by the individual average values of the scales mentioned above. In the second part of the analysis the average values of all individual questions are listed.

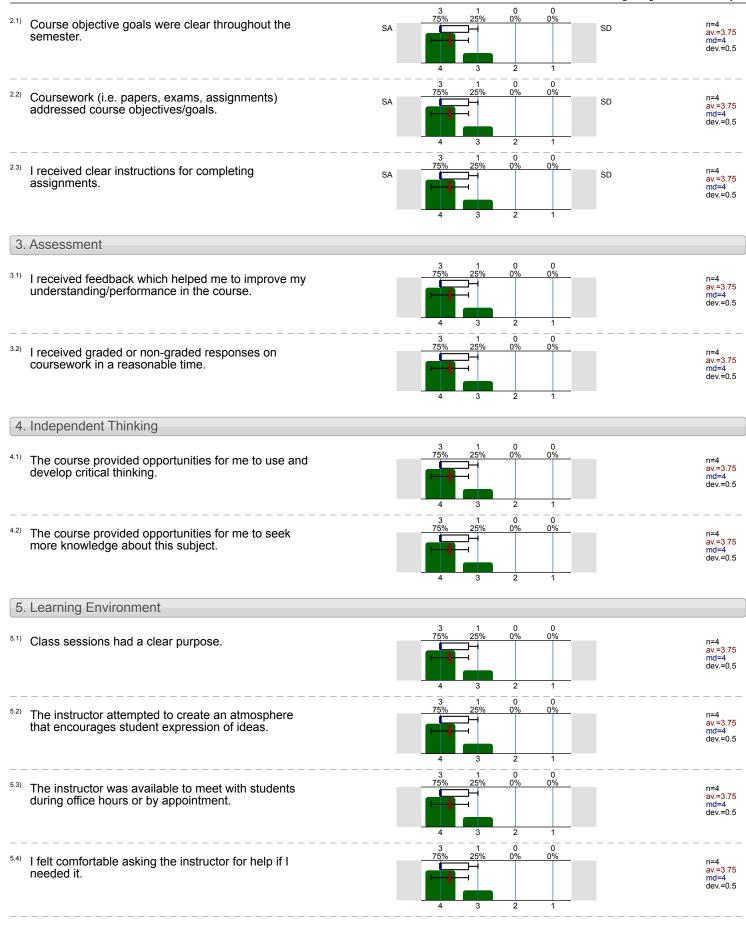
If you have any further questions do not hesitate to contact the evaluation department.

Your Class Climate Administrator


Xintong Wang Quantitative Analysis (202209-10848) No. of responses = 4 No. of enrolled = 5 % returned = 80



# Overall indicators av.=4.67 dev.=0.63 Global Index 2. Course Goals and Outcomes: av.=3.75 dev.=0.5 av.=3.75 dev.=0.5 8. Overall Evaluation Survey Results Legend Absolute Frequencies of answers Std. Dev. Mean Median Quantile Relative Frequencies of answers n=No. of responses av.=Mean md=Median dev.=Std. Dev. ab.=Abstention Question text Left pole Right pole Scale Histogram 1. Demographics: 1.1) Level: n=4 Freshmen 0 Sophomore 0 Junior 0 Senior 0 Post-Baccalaureate 0 Graduate 1.2) I am taking this course as: **Basic Competency** 2 Liberal Studies 0 Major/Minor 2 Elective 2. Course Goals and Outcomes:




The instructor attempted to involve all students in classroom activities.



n=4 av.=3.75 md=4 dev.=0.5

# 6. Online Course Specific Questions:

The content that was covered in this course is comparable to other courses I have taken.



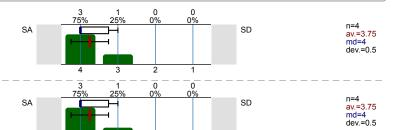
n=4 av.=3.75 md=4 dev.=0.5

The instructor was comfortable with the technology used in this course.




### 8. Overall Evaluation

<sup>8.1)</sup> The teaching in this course was effective.



8.2) I learned a lot in this course that was valuable to me.

	у	1	2	3	4	
х						
1		0	0	0	0	0
2		0	0	0	0	0
3		0	0	0	0	0
4		0	0	0	0	0
5		0	0	0	0	0
6		2	0	2	0	4
		2	0	2	0	4



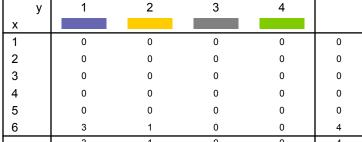
#### x: Level:


- 1: Freshmen
- 2: Sophomore
- 3: Junior
- 4: Senior
- 5: Post-Baccalaureate
- 6: Graduate

	у	1	2	3	4	
х						
1		0	0	0	0	0
2		0	0	0	0	0
3		0	0	0	0	0
4		0	0	0	0	0
5		0	0	0	0	0
6		3	1	0	0	4
		3	1	0	0	4

### y: I am taking this course as:

- 1: Basic Competency
- 2: Liberal Studies
- 3: Major/Minor
- 4: Elective





#### x: Level:

- 1: Freshmen
- 2: Sophomore
- 3: Junior
- 4: Senior
- 5: Post-Baccalaureate
- 6: Graduate

y: Course objective goals were clear throughout the semester.

- 1: SA
- 2: A
- 3: D
- 4: SD

# Profile

Subunit: SRU

Name of the instructor: Xintong Wang

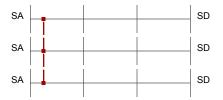
Name of the course: Quantitative Analysis

(Name of the survey)

Values used in the profile line: Mean

#### 2. Course Goals and Outcomes:

- 2.1) Course objective goals were clear throughout the semester.
- 2.2) Coursework (i.e. papers, exams, assignments) addressed course objectives/goals.
- <sup>2.3)</sup> I received clear instructions for completing assignments.



4 av.=3.75 md=4.00 dev.=0.50

n=4 av.=3.75 md=4.00 dev.=0.50

n=4 av.=3.75 md=4.00 dev.=0.50

#### 3. Assessment

- 3.1) I received feedback which helped me to improve my understanding/performance in the course
- 3.2) I received graded or non-graded responses on coursework in a reasonable time.



4 av.=3.75 md=4.00 dev.=0.50

n=4 av.=3.75 md=4.00 dev.=0.50

#### 4. Independent Thinking

- The course provided opportunities for me to use and develop critical thinking.
- 4.2) The course provided opportunities for me to seek more knowledge about this subject.

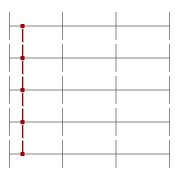


n=4 av.=3.75 md=4.00 dev.=0.50

=4 av.=3.75 md=4.00 dev.=0.50

#### 5. Learning Environment

- <sup>5.1)</sup> Class sessions had a clear purpose.
- 5.2) The instructor attempted to create an atmosphere that encourages student expression of ideas.
- 5.3 The instructor was available to meet with students during office hours or by appointment.
- 5.4) I felt comfortable asking the instructor for help if I needed it.
- 5.5) The instructor attempted to involve all students in classroom activities.



av.=3.75 md=4.00 dev.=0.50

4 av.=3.75 md=4.00 dev.=0.50

e4 av.=3.75 md=4.00 dev.=0.50

4 av.=3.75 md=4.00 dev.=0.50

n=4 av.=3.75 md=4.00 dev.=0.50

### 6. Online Course Specific Questions:

6.1) The content that was covered in this course is comparable to other courses I have taken.



n=4 av.=3.75 md=4.00 dev.=0.50

6.2) The instructor was comfortable with the technology used in this course.



n=4 av.=3.75 md=4.00 dev.=0.50

# 8. Overall Evaluation

- 8.1) The teaching in this course was effective.
- 8.2) I learned a lot in this course that was valuable to me.



n=4 av.=3.75 md=4.00 dev.=0.50

n=4 av.=3.75 md=4.00 dev.=0.50

# Comments Report

# 7. Comments

- Please explain the extent to which you fulfilled your responsibilities as a student (e.g. keeping up on the reading, carefully planning and executing the work, preparing for participating in class, attending class). Also explain what else you could have done to improve your performance in this course. Limited to 2000 characters.
- Completing all tasks assigned to me
- I kept up with the assignments and didn't miss any classes. I probably could've done more reading.
- Please state what you think are the strengths of this course and why you think so. Also, how do you think the course may be improved? Limited to 2000 characters.
- Great class!
- This course goes over a lot of things in excel. Dr. Xintong is amazing ad she explains the content very well.